


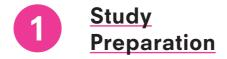


A Step by Step Guide to Getting the Results You Want

8 Steps

- Study preparation (How to be organised)
- 2 How to Study Effectively
- 3 Sample Study Timetable
- Exam Preparation (What you need to know)
- 5 Exam Checklist (Rules & Regulations for Exams)
- Exam Performance (How to perform at your best)
- 7 Healthy Body = Healthy Mind
- 8 After the Exams (What next?)





	Checklist before you sit down to study. Tick each box to help you get organised and create an effective study plan
Materials	I have gathered all lecture notes and my own notes from Weeks 1-12 for all subjects
	I have lecture notes in week order in a folder with tabbed sections to separate each subject
	I have past and sample exam papers to help revision
	I have enough books bought/on loan and photocopied/ printed pages from books/journals/articles to supplement lecture notes.
	I have printed extra information and statistics from the Internet in topic areas I know are coming up in the exam
	I have my exam timetable and know in what order the exams take place
	I have enough pens, paper and material for studying for the exams
Study	I have a comfortable area to study with a desk that is quiet, well lit and with a power point, e.g. bedroom, library, etc I have my mobile phone powered off.
	I have an accessible study area available for early morning and late evening study sessions.
	I have a study area that is well lit, well ventilated and comfortable temperature
	I have my study timetable set out for study sessions prior to and during the exam period
	I have factored in extracurricular activities and rest time into my study timetable
	I have enough food stocked in the house to eat healthily each day during the study period
	I have internet access for research during study periods



To get the grades that you want, you must be willing to accept that you have work to do. Prior to the exams, you will have 1-2 weeks (BEd students - please see academic calendar) of no lectures. This period should focus on structured studying. When the exams start, you can then use the days in between exams to revise and catch up on all key facts. This way you are less likely to panic. If you have done the work, all you can do is go into the exam and do your best. Remember to focus on your goal and to think positively.

Key Points to Studying Effectively

Time – Set up a study timetable for the study period prior to the exams (see step three). Remember to allocate time for recreational activity – this allows a certain amount of leeway in your day so that if you 'run over', you have some time to play with. This also reduces the feelings of guilt or frustration when you do take time out – as you have factored it in.

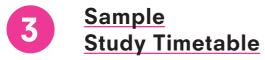
Energy – Notice when you have the most energy during the day and schedule study time for those periods. Some people are more alert early in the day and others in the evening or late at night.

Management – Break down the study schedule into exams to be taken, number of topics to be studied for each subject and the number of hours given to each subject, each day.

SMART Goals – Goal set for each session, day and for each week of study, keep them SMART (specific, mearsureable, action, realistic, time). This keeps your focus in the here and now.

Research – Allow time for searching the internet for extra facts and figures that will help you answer exam questions more effectively. Up-to-date statistics and figures help bring more depth to your answers.

Learning Style – Know what type of learner you are – Take the VARK Questionnaire to see what your learning style is and use this information to study effectively. Go to www4.dcu.ie/ studentlearning/assess-learning-style.shtml





Monday

9.00am – 10.30am	Session 1
10.30am – 11.00am	Break
11.00am – 12 noon	Session 2
12noon – 1.00pm	Session 3
1.00pm – 2.00pm	Lunch
2.00pm – 3.30pm	Session 4
3.30pm – 3.45pm	Break
3.45pm – 5.15pm	Session 5
	Evening Free

Total Hours 6.5

Thursday

Morning	Lie-In
12noon – 1.30pm	Session 1
1.30pm – 1.45pm	Break
1.45pm – 3.15pm	Session 2
3.15pm – 4.00pm	Break
4.00pm – 5.30pm	Session 3
5.30pm – 6.30pm	Dinner
6.30pm – 8.00pm	Session 4

Total Hours 6

Tuesday

Morning	Lie – In
12noon – 1.30pm	Session 1
1.30pm – 1.45pm	Break
1.45pm – 3.15pm	Session 2
3.15pm – 4.00pm	Break
4.00pm – 5.30pm	Session 3
5.30pm – 6.30pm	Dinner
6.30pm – 8.00pm	Session 4
	Evening Free
Total Hours 6.0	

Total Hours 6.0

Friday

9.00am – 10.30am	Session 1
10.30am – 11.00am	Break
11.00am – 12noon	Session 2
12noon – 1.00pm	Session 3
1.00pm – 2.00pm	Lunch
2.00pm – 3.30pm	Session 4
3.30pm – 3.45pm	Break
3.45pm – 5.15pm	Session 5
	Evening Free
	•••••

Total Hours 6.5

Wednesday

9.00am - 10.30am	Session 1
5.00am - 10.50am	00331011 1
10.30am – 10.45am	Break
10.45am – 12.15pm	Session 2
12.15pm – 1.00pm	Lunch
1.00pm – 2.00pm	Session 3
2.00pm – 3.00pm	Session 4
3.00pm – 3.30pm	Break
3.30pm – 5.00pm	Session 5
	Evening Free
T	

Total Hours 6.5

Saturday

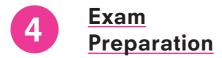
9.30am –10.30am	Session 1
10.30am – 10.45am	Break
10.45am – 12.15pm	Session 2
12.15pm – 1.00pm	Session 3
1.00pm – 2.00pm	Lunch
2.00pm – 3.00pm	Session 4
3.00pm – 3.30pm	Break
3.30pm – 5.00pm	Session 5
	Evening Free

Total Hours 4

Key Points

- Sessions are broken down to 2 x 1 hour sessions or 1 x 1 1/2 hour sessions. The brain needs to keep fresh so if you are doing a 2 hour session – change the subject you are studying half way through.
- If you play sport or are planning a night out – allow for a sleep-in the next morning.. It is okay to have a social life and getting out is a good balance.
- Make sure you take at least one day off. It is also good to analyse your work to make sure you are on top of everything.
- You need study time and free time to have a healthy balance!





Your hard study is now complete and you are on the last stretch of the road. Here are important tips to prepare for the exams

Exam Timetable – Make sure you know what rooms your exams are in and what time they start. Also make sure you know what <u>CAMPUS</u> you will be on!

Materials – Do you have enough pens, pencils, a watch, calculator, ruler, glasses, student card?

Food for Energy – Have a balanced breakfast or lunch before the exam. A meal with lots of carbohydrates and proteins will give the body enough energy to get through the exam, e.g. breakfast with eggs, meats, toast, etc. or a chicken and pasta lunch.

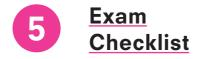
Last minute revision – It may help to use blank cards for writing your key notes to help with last minute revision. Some students prefer to switch off before an exam and leave the notes at home.

Nervous? – Yes, this is normal – it is adrenalin moving around the body – use this energy to motivate yourself to do well. Focus on positive thoughts to help relax your body and mind.

If you are worried about

anything – talk to your lecturer, Chairperson, family or friends. Student Support Advisers are also available Monday – Friday, 9.15am – 5.00pm if you have any concerns and you wish to talk.





1 - Check your examination timetable on vour portal page and DCU website prior to starting your examinations to ensure that you are certain of all dates, times and venues. At the start of the examination you will receive an answer booklet. You will be required to enter your student ID number on a sealed flap on the answer booklet and you are then required to seal the flap securely. Your examination number, your seat number and the first four digits of your portal page password (as received at registration) must be written accurately and legibly, on the front of the answer booklet in the spaces provided. Be sure to take note of your six digit anonymous marking examination number which you will need for all examinations. This can be found at the top of your exam timetable which is available on vour portal page. The examination numbers are also available outside the exam centre.

2 – Ensure you are familiar with the University's Examination Regulations. They can be found at www.dcu.ie/registry/ examinations/regulations.shtml

3 – You are required to bring your current student identification card to all examinations.

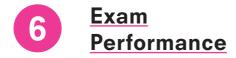
4 – Reference your seat number outside the exam centre before entering the room. (You are NOT required to sign the list displayed outside the venue.) You will receive a different seat number for each exam. Please ensure that you sit in the correct seat.

5 – Some items not permitted in the examination centres are: Mobile phones / text storing or programmable calculators /notes or books of any kind (unless expressly approved) / pencil cases / paper, log tables, statistic tables, graph paper, formula (all supplied by the invigilator) / food and drink.

6 – When you receive the examination paper, check it to ensure that you have been given the correct one.

7 – Ensure that all of the details are completed on the front of your answer booklet before returning it to the invigilator.

8 – If you have any queries during the examination, if you have forgotten an item of stationery or are feeling unwell, you can discuss these issues with one of the invigilators. Source: www.dcu.ie/registry/ examinations/regulations.shtml and www.spd.dcu.ie/site/registrar/ examinations.shtml Healthy Body = Healthy Mind



"You may now turn over your papers" – What next?

Write your details, as requested, on all answer sheets.

Read the exam paper a couple of times to make sure you understand the instructions and questions. Do not dive into writing without first reading the entire paper.

Calculate how much time you will give to each question and stick to it.

If you have rough work done at the back of the answer sheet – note it near your answer so that the examiner can see it.

Solutions if things go wrong!

Panic – Take three deep breaths, in through the nose and out through the mouth. This will slow the heart down and reduce panic.

Going Blank – As above, breathe deeply for a few moments and then write down key words on the exam paper to help jog your memory or try to remember the day you studied this topic and see if this helps.

Emergency – If you have been ill during term or during the exam or an event took place that greatly affected your performance, you can submit an 'Extenuating Circumstances' form signed by your Chairperson to the Registry. Please check the academic calendar for the deadline for submission. If you are unsure what to do, contact Registry on the Glasnevin Campus at 01 700 5338 or a Student Adviser at 01 700 7165.

Extenuating Circumstance Form http://www.dcu.ie/ registry/application_forms.shtml and www.spd.dcu.ie/ site/registrar/extenuating.shtml

Academic Calendar www.dcu.ie/timetables/index.shtml and www.spd.dcu.ie/site/registrar/examinations.shtml

7 <u>Healthy Body =</u> <u>Healthy Mind</u>

You need energy for the body and for the mind when you are studying and during the exams. Here are a few tips to ace the exams.

Power Food – Smart foods include 'Omega-3 Fatty Acids' such as tuna, salmon, eggs and bananas, as they release energy slowly – and iron-rich foods including red meat, breakfast cereal and green vegetables.

Water – The more hydrated you are, the more efficient your brain and body will work. Keep a bottle of water at your study table at all times.

Exercise – During your study break, get out and play football for 30 minutes or go for a 30 minute walk/run with friends. During study you can also keep your head, neck and shoulder muscles relaxed. Simple exercises include: 1. Gently roll the neck clockwise whilst breathing in and out slowly and then anti-clockwise

(5 times). 2. Put hands on your lap whilst sitting in a chair. Pull your shoulders up, breath in and squeeze muscles. Exhale forcefully and let the shoulders drop.

Relax – Try mindfulness meditation which has been proven to help relax the body and mind. www.dcu.ie/students/ counselling/mindfulness-podcasts. shtml for more details and podcasts to listen at home.

Sample Smart Food Plan for the Exams

Breakfast

Wholegrain cereal with milk, fresh orange juice or

Bowl of porridge with sultanas or

Wholemeal toast with chopped banana or

Full Breakfast with sausages, bacon, egg and toast (Grilled)

If you are too nervous to eat a full breakfast, blend a banana, apple, pear, cranberry juice and yogurt to make a smoothie.

Lunch

Vegetable soup with wholemeal scone/ bread or

Chicken/ham/egg sandwich or

Chicken and pasta meal with a sauce

Tuna/pasta salad with wholemeal bread

2 glasses of water

More information about balancing your diet from the SS&D Booklet 'Nutrition at University', is available in the Student Advice Centre, Glasnevin Campus or at www.dcu.ie/students/advice/ resources/health_wellbeing.shtml



Unexpected Absence from Exam

Sometimes, due to unforeseen circumstances, a student may not be able to present him/herself for examination on the day. In this unfortunate event, don't worry – here's what to do:

Contact your Chairperson by email/telephone (leave a message if necessary) as soon as possible to explain your absence and fill out the 'Extenuating Circumstances form which can be downloaded at www.dcu.ie/registry/application_forms.shtml and www.spd.dcu.ie/site/registrar/Extenuating. shtml Please note the date for submission on the form.

Extenuating Circumstances

Should you feel that difficult circumstances beyond your control should be taken into consideration when the Progression & Awards Board is reviewing your grades, the Chairperson of your programme should be made aware of this. These circumstances could include illness, accident, bereavement or other personal issues. The only official mechanism to do this is to fill out an extenuating circumstances form, which can be found on the Registry website at www.dcu.ie/registry/application_forms.shtml and www.spd.dcu.ie/site/registrar/Extenuating.shtml

Consultation Days

Make sure to book an appointment (via email / telephone or in person) with your lecturers to get feedback on exams and/ or assignments during the official Consultation Days (see Academic Calendar for confirmation of dates www.dcu.ie/ timetables/index.shtml

During this period, your lecturer will be happy to discuss your performance in the exam/assignment and provide important feedback – especially if you are disappointed with your results.



Word of Advice

Academic Integrity

Each year a handful of ill-advised students find themselves in a situation that they feel unprepared for the exams or assignments. Some students chance a few notes on the hand, in the jacket pocket or perhaps a few chunks from somebody else's essay. They feel that this might give them that additional edge that they need to get through a particularly difficult subject. Being a member of the Disciplinary Committee of the University gives me the unfortunate duty of having to deal with students who are found to fall for the fallacy that this is the right thing to do and that the 'risk' is worth it.

In order to uphold the academic integrity of the University – and the validity of and respect for a DCU degree, the University takes this major offence extremely seriously. Students will be penalised and will put their entire degree in jeopardy.

Take it from somebody who has seen the distraught students sitting in front of the Committee, suddenly realising this was the wrong thing to do – don't even contemplate it. Speak to your lecturer or to me directly if you are really feeling unprepared... there are always better ways of solving this problem.

Dr. Claire Bohan Director of Student Support & Development

<u>Useful</u> Contacts

	Absent from Exams/Deferral of Exams	Opening Hours
Registry Glasnevin	www.dcu.ie/registry/current.shtml T (01) 700 5338	Morning 9.30am to 12.30pm
Campus	E registry@dcu.ie	Afternoon 2.00pm to 5.00pm
Registry St. Patrick′s Drumcondra Campus	T (01) 884 2242 E registrars.office@spd.dcu.ie The Student Services Office is located in Room C103.	Monday - Thursday 9.00am - 1.00pm & 1.30pm - 4.30pm Friday 9.00am - 1.00pm & 2.00pm - 4.30pm
	Out of Hours Contact (Security)	
Glasnevin St. Patrick's	T (01) 700 5999 T (01) 884 2299	**
	Other Contacts	
Student Support Services	www.dcu.ie/students/index.shtml T (01) 700 7165	
Health Centre	www.dcu.ie/students/health T (01) 700 5143	
Past Examination Papers	www.library.dcu.ie/index.shtml www.leabharlann.spd.dcu.ie/	Opening Hours
Glasnevin	www.dcu.ie/library	Glasnevin Library
Library	www.dod.io/iib/diy	Monday – Thursday 8.30am – 10.00pm
St Patrick's Drumcondra	www.leabharlann.spd.dcu.ie/	Friday 8.30am – 9.00pm
Library		Saturday 9.30am – 5.00pm (Service Desk closes at 4.30pm)
Produced By	Student Support & Development Ground Floor,	Sunday 10.00am – 5.00pm (Study Only)
	Henry Grattan Building Dublin City University	St Patrick's Library
	Dublin 9 T (01) 700 7165	Monday – Friday 9.00am – 5.00pm

E student.support@dcu.ie

Www.dcu.ie/students

Saturday & Sunday Closed

DCU Student Support & Development

Counselling INTRA Access Sport Disability Advice Careers Health Spirituality

Log onwww.dcu.ie/studentsWritestudent.support@dcu.ieCall(01) 700 7165Drop inStudent Advice Centre